



HTG EdgeSeq System

Sample to Answer in 36 Hours

# Sample to answer in 36 hours

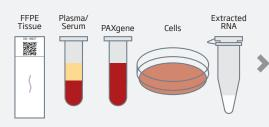


The HTG EdgeSeg system is a powerful molecular profiling tool for biopharmaceutical companies, academic research centers and translational medicine laboratories. The HTG EdgeSeg system provides an automated workflow solution based on HTG's extraction-free chemistry. The HTG EdgeSeg system is used with next-generation sequencing (NGS) instrumentation to produce gene expression profiles in about 36 hours.

#### **Sample Preparation**

## 4 hours

~30 minutes hands-on time



#### **Library Preparation**

**20 hours** Target Protection ~10 minutes hands-on time



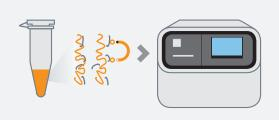
#### **2 hours** Library Amplification ~60 minutes hands-on time



#### **Quantitation and Normalization**

## 1-3 hours

~60 minutes hands-on time



# **Next-Generation Sequencing**

## **6-10 hours**

~30 minutes hands-on time



#### **Data Parsing**

## **15-30** minutes

~5 minutes hands-on time



### **Sample Preparation**

The HTG EdgeSeg system leverages our lysisonly chemistry allowing the use of small sample input amounts without the need for nucleic acid extraction. Samples\*, such as 15 µL of plasma or a single formalin-fixed, paraffin-embedded (FFPE) tissue section, are prepared with HTG's proprietary lysis buffer, incubated and pipetted into the wells of the HTG EdgeSeg sample plate. The simple, sample preparation eliminates several time-consuming, inefficient and errorprone pre-analytical steps.

HTG EdgeSeg assay kits include everything necessary to prepare samples, including lysis buffers, proteinase K and denaturation oil.



\* Please consult HTG for specific information on the procedure for preparing each sample type and the amount of material required.

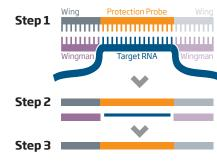
## **Library Preparation**

Samples are loaded in the sample plate and placed in the HTG EdgeSeg processor where the (nuclease protection) chemistry is performed.

**Step 1** HTG nuclease protection probes are added to the lysed sample. Wings on the side of the probe are used to add sequencing adapters and molecular barcodes, eliminating the need for ligation. Wingmen protect the wings.

**Step 2** The probe, transcript and two wingman molecules produce a heteroduplex, S1 nuclease is added to degrade the nonhybridized probes and non-targeted RNA.

**Step 3** After the S1 inactivation step and elimination of the RNA with heat and high pH, the protection probe is ready for tagging.



#### **Step 4** Once the nuclease protection reaction has finished, samples are prepared for sequencing. PCR primers carrying the sequencing adapters and sample barcodes are used to individually tag each sample using a

simple PCR reaction.




#### **Quantitation and Normalization**

Following amplification, the resulting PCR products undergo library cleanup to remove excess primers, and then are quantitated and pooled to generate the sequencing library.

## **Next-Generation Sequencing**

The HTG EdgeSeg system comes pre-installed with HTG Edge host software. Expression data is generated using the FASTO files from the sequencer and the sample sheet from the HTG Edge host computer. The set-up process takes less than 30 minutes for a typical Illumina MiSeg sequencer run and can be performed using a standard laptop or desktop computer.

HTG EdgeSeq assays are compatible with common NGS instruments.

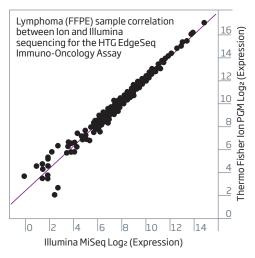


For Research Use Only. Not for use in diagnostic procedures.

#### **Data Parsing**

HTG Edge host software parses and displays data with its simple, intuitive graphical user interface.

HTG EdgeSeg data demonstrate excellent reproducibility across leading NGS platforms with a Pearson correlation > 0.98. Results from the same FFPE sample, using the HTG EdgeSeg Immuno-Oncology Assay, were highly correlated between the Thermo Fisher Ion PGM and the Illumina MiSeq sequencers.



For more information contact HTG Molecular Diagnostics at 1-877-289-2615, info@htgmolecular.com or contact your local HTG Molecular Diagnostics representative. Visit www.htgmolecular.com





HTG Molecular Diagnostics, Inc. 3430 E. Global Loop, Tucson, AZ 85706, USA Call 1-877-289-2615 Fax 1-520-547-2837 info@htgmolecular.com

Service and Support 1-877-507-3259 Orders orders@htgmolecular.com HTG EdgeSeq processor is CE-marked and CSA-certified.

For Research Use Only. Not for use in diagnostic procedures. In the U.S. and other applicable jurisdictions, HTG EdgeSeq is a trademark of HTG Molecular Diagnostics, Inc. Any other trademarks or trade names used herein are the intellectual property of their respective owners.



Rev 5: 12-MAY-2017